

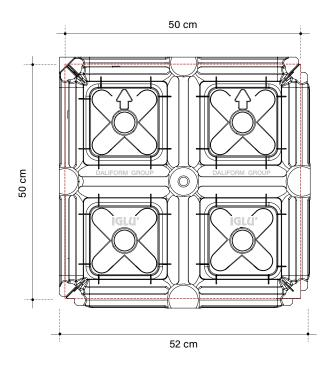


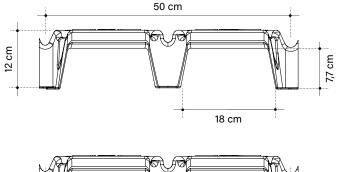
# **IGLU'** H 12 cm

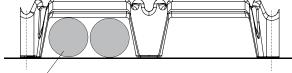


Ventilated under-floor cavities for civil and industrial buildings that are being built new or reconstructed. - Urban infrastructure structures: squares, sidewalks, sports facility. - Creation of an intermediate slab or roofing for cavities used for ventilation and the passage of systems. - Rooms used for humidity and temperature control: drying cells, cold rooms, greenhouses, storage rooms and cellars. - Underground pipes for the passage of utilities. Inspectionable cavities and pits. - By filling it in simply with expanded clay, it can be used to create roof-top gardens. -Underground ducts for the dispersion of water and for drainage. - Overhead sidewalks for passenger loading and unloading or the creation of floating floors. - Levelling height.

### Made of ALAPLEN® CP30







Passage of nr. 2 tubes Ø 77 mm for tunnel

The images are only for examples. Recyclable material is allowed a size tolerance of  $\pm$  1,5%.

#### 0,021 m<sup>3</sup>/m<sup>2</sup> Quantity (of concrete to the crown)\*\*

\*\* The volume may vary depending on the pouring condition and the tolerance of the material.

## PRESSURES AT THE BOTTOM OF THE STRUCTURE

## IGLU'® h 12 cm

Loads <sup>[1]</sup> kN/m <sup>2</sup>	Slab cm	Mesh Ø mm maglia cm x cm	Thickness of the lean concrete cm	Pressure at pillar base <sup>[2]</sup> MPa
15	4	Ø5 / 25 x 25	5 7 10	0,126 0,082 0,050
50	5	Ø5 / 20 x 20	7 10 15	0,247 0,147 0,078
70	8	Ø6 / 20 x 20	10 15 20	0,205 0,108 0,067

<sup>[1</sup>] Characteristic values

<sup>[2]</sup> Project values (Ultimate SLU Limit State - Coefficients A1)

The table expresses, starting from the various examples of overload and of thickness (to be given to the slab), the pressures that would be applied to the feet of the structure, in relation to the (eventual) thicknesses of the lean concrete. The overload hypotheses are indicated in table as an example; the actual load capacity is far superior. To know the exact values or sizing as shown in the project, contact the technical department.

The Technical Office is available to provide planning support both in the preliminary and in the executive phase to determine the technical characteristics of the structures, the related construction costs and perform comparative analyzes with alternative technical solutions. Upon request, it is also possible to take advantage of technical assistance on site.

# **TECHNICAL DATA**

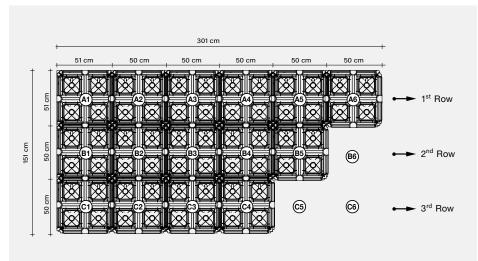
IGLU" H 12 cm			
	Useful size*	cm	50 x 50
	Height H*	cm	12
	Quantity of concrete to the crown**	m³/m²	0,021
	Average piece weight	kg	0,865
	Pallet dimensions	cm	110 x 110 x 249 h
	M² pallet	m²/PAL	145
	Pieces per pallet***	pcs/PAL	580
	Pallet weight***	kg/PAL	515

\* Recyclable material is allowed a size tolerance of  $\pm$  1,5%.

\*\* The volume may vary depending on the pouring condition and the tolerance of the material.

\*\*\* For production necessity the technical data can be change.

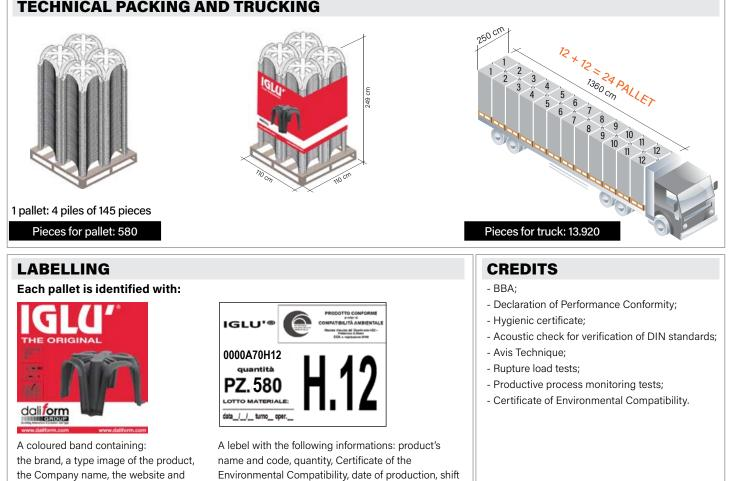
# **DRY ASSEMBLY METHOD**



To ensure a correct installation and perfectly created under-floor cavity please refer to the product's usage requirements.

# Dry-stone time-exposure of IGLU'®: 80 m²/h



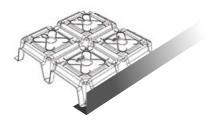


The product does not fear the weather and can be stored outside. Take the utmost care to prevent the product from being deformed or overstressed during the unloading, storage and assembly. In case of disposal the product is totally recyclable.

of production, n° of the worker, production line batch.

# ACCESSORIES

any warnings.



### **CASTING STOP L-PLAST**

Useful size	cm	205 x 12+8
Thickness	cm	0,25
Piece weight	kg/pc	0,180
Package	m	50



Tel. +39 0422 2083 - Fax +39 0422 800234 export@daliform.com - www.daliform.com Via Postumia Centro, 49 - 31040 Gorgo al Monticano (TV) - Italy



The information contained in this catalogue could be changed. Please request updated informations from DALIFORM GROUP, which reserves the right to make changes at any moment without notice. In consideration of recycled material, it is specified that there are tolerance margins caused by environmental factors.